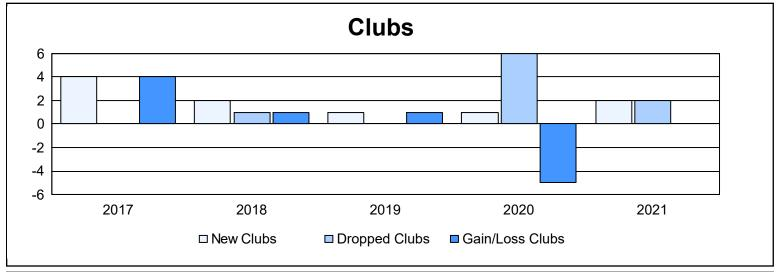
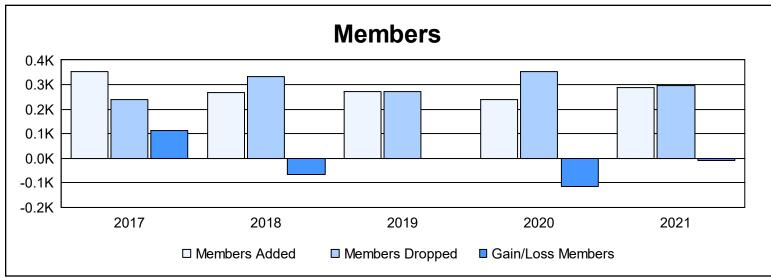
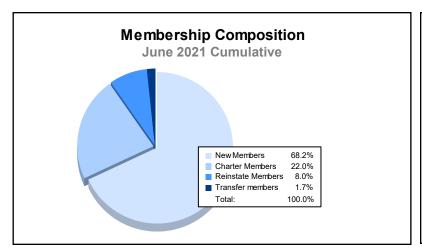
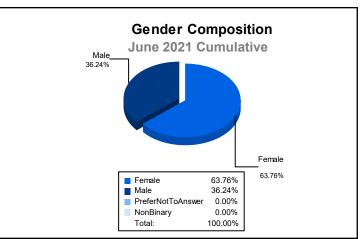
District 20 K1 As of June 2021 Cumulative

Year	New Clubs	Dropped Clubs	Gain/ Loss Clubs	New Members	Charter Members	Reinstate Members	Transfer Members	Total Member Added	Total Members Dropped	Gain/ Loss Members
2016-2017	4	0	4	237	102	11	3	353	239	114
2017-2018	2	1	1	207	43	11	6	267	333	-66
2018-2019	1	0	1	223	30	6	11	270	270	0
2019-2020	1	6	-5	155	31	7	45	238	353	-115
2020-2021	2	2	0	195	63	23	5	286	296	-10
Average	2	2	0	203	54	12	14	283	298	-15









MBR0065 Page 2 of 2 5/10/2022 2:54:24AM